DE50x Headset Microphone



Owner's Manual



If you want to dispose this product, do not mix it with general household waste. There is a separate collection system for used electronic products in accordance with legislation that requires proper treatment, recovery and recycling.

Private household in the 28 member states of the EU, in Switzerland and Norway may return their used electronic products free of charge to designated collection facilities or to a retailer (if you purchase a similar new one).

For Countries not mentioned above, please contact your local authorities for a correct method of disposal.

By doing so you will ensure that your disposed product undergoes the necessary treatment, recovery and recycling and thus prevent potential negative effects on the environment and human health.

Copyright 2019, Samson Technologies Corp.

v1.2

278-B Duffy Ave

Hicksville, New York 11801

Phone: 1-800-3-SAMSON (1-800-372-6766)

www.samsontech.com

Other trademarks and trade names are those of their respective owners.

2 SAMSON

Introduction

Congratulations on your purchase of the Samson DE50x Headset Microphone. The DE50x is a low profile, micro-miniature condenser headset microphone with a 2.5mm capsule. With its omnidirectional pick up pattern, the DE50x delivers linear off-axis frequency response, resulting in a clear and articulate sound perfect for house-of-worship, presentation, theater and fitness applications. The microphone has been specially treated with a water resistant coating providing extra protection from sweat and other moisture. In addition, there is a moisture guard drip-ring to further protect the capsule and ensure reliable performance.

The DE50x Headset Microphone is well-suited for use with Samson wireless systems and with four included adapter cables, the microphone can be used with most popular wireless systems. Other accessories included in the kit are a clothing collar clip, four windscreens and a carry case that holds the DE50x and all the accessories.

In the box, you'll find a registration card enclosed, don't forget to follow the instructions so that you can receive online technical support and so we can send you updated information about this and other Samson products in the future. We recommend you keep the following records for reference, as well as a copy of your sales receipt.

Serial number:	Date of purchase:
If you have any questions or comments regarding	the DEEOv Headest Microphone or any other

If you have any questions or comments regarding the DE50x Headset Microphone or any other products from Samson, do no hesitate to contact us at **support@samsontech.com**.

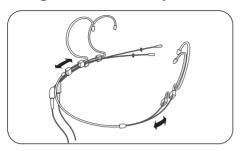
With proper care and maintenance, your DE50x Headset Microphone will operate trouble-free for many years. Should your DE50x Headset Microphone ever require servicing, a Return Authorization (RA) number must be obtained before shipping your unit to Samson. Without this number, the unit will not be accepted. Please visit www.samsontech.com/ra for an RA number prior to shipping your unit. Please retain the original packing materials and, if possible, return the unit in its original carton. If your DE50x Headset Microphone was purchased outside of the United States, contact your local distributor for warranty details and service information.

Features

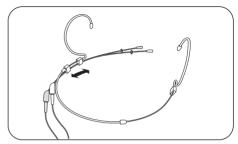


- Headset microphone with 2.5mm micro-miniature condenser mic capsule
- Low-profile, double ear design with adjustable frame and mic boom
- Ideal for live and broadcast vocal applications
- Omnidirectional pickup pattern
- 20Hz-20kHz frequency response
- Gold-plated connector, moisture-resistant coating and stainless steel mesh grille
- Dust and water/sweat-resistant rated at IP65
- Includes four detachable adapter cables: 1/8" [3.5mm], Hirose® 4-Pin, Switchcraft® TA3F, Switchcraft® TA4F for compatibility with most popular wireless transmitters
- Four windscreens, collar clip and protective carry case included

Fitting the DE50x Microphone



The headset can be re-sized by sliding the ear hooks to fit snug around your head. If the DE50x is loose and will not stay in place, slide the ear hook wires back for a tighter fit.

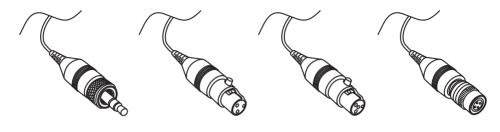


Adjust the microphone position by holding the left ear hook wire and slide the boom forward or back. For optimum performance the microphone should be close to the skin and towards the corner of the mouth, approximately a half inch away.

Position the moisture guard ring as close to the capsule as possible.

For outdoor use and to help reduce p-popping, install one of the included windscreens.

Connector Cables



The DE50x includes four cables with adapters for some of the most popular wireless microphone beltpack transmitters.



3.5mm Connector

Works with Sennheiser® wireless systems



Hirose® 4-Pin Connector

Works with most Audio-Technica® wireless systems



Switchcraft® TA3F Connector

Works with Samson AirLine ATX Series, Concert Series and most AKG® wireless systems



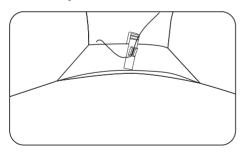
Switchcraft® TA4F Connector

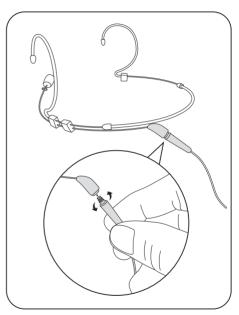
Works with most Shure® wireless systems

Connector Cables

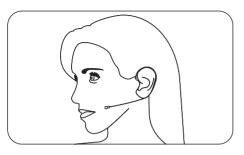
The DE50x includes four cables with connectors to use with the most popular wireless body pack systems. To connect the cable to the headset:

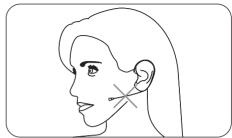
- 1. Choose the right cable and connector that works with your wireless system.
- Line the cable up to the threaded terminal on the back of the DE50x and screw the cable into the headset. Do not over tighten the cable.
- 3. Attach the included collar clip on the back of your shirt collar and run the mic wire from the DE50x headset to the wireless body pack. Leave enough cable to allow you to turn your head from side to side.





Mic Positioning





Position the DE50x microphone element about $0.25^{\circ}-1^{\circ}$ behind the corner of your mouth. Since the DE50x is an omnidirectional capsule, the end of the microphone does not need to be facing your mouth. To avoid breath noise and p-pops, do not place the microphone directly in front of your mouth.

If the microphone is too far away from your mouth you will need to increase the gain and reduce isolation.

To minimize additional noise, do not locate the microphone tight against your cheek.

Specifications

Element Back electret condenser

Polar pattern Omnidirectional Frequency Response 20Hz–20KHz

Sensitivity -35 ±3dB 1V/Pa/at1kHz

Output impedance $2k\Omega \pm 30\%$ Maximum SPL140dBSelf-Noise30dB(A)Dynamic Range110dBOperating voltage1.5–12V DCCable:ø1.4mm*1.2m

Weight: 13g
Dimension: ø2.5mm

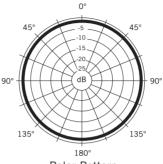
Included Adapter Cables 1/8" (3.5mm), Hirose® 4-Pin, Switchcraft® TA3F,

Switchcraft® TA4F

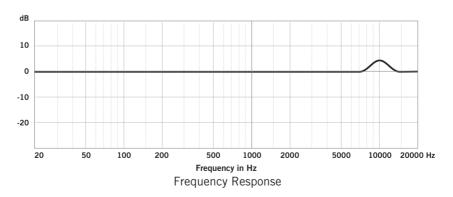
Accessories: (4) Windscreens, Clothing Collar Clip, Carry Case

At Samson, we are continually improving our products, therefore specifications and images are subject to change without notice.

Specifications



Polar Pattern



Samson Technologies Corp. 278-B Duffy Ave Hicksville, New York 11801 Phone: 1-800-3-SAMSON (1-800-372-6766) www.samsontech.com